

2015 Graduating Student Survey

ABOUT THIS SURVEY

Career Development Services, Institutional Effectiveness, and Graduate Studies Center partner to design, administer, analyze and report on the survey data. The responses we collect aid future CI Dolphins to prepare for their careers and post-graduation goals.

Administered March-May 2015, with students eligible for graduation May 2015.



90%
RESPONSE RATE

JOB MARKET

The job market continues to improve, resulting in a greater number of employers participating in career fairs, on-campus interviewing and job postings compared to previous years. Career opportunities in fields related to communication, business, technology, and

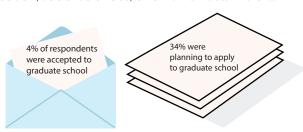


Dolphin CareerLink included 2000 jobs and internships during 2014-2015.

education represented the most predominant industries hiring among employers who recruit at CI.

GRADUATE SCHOOL

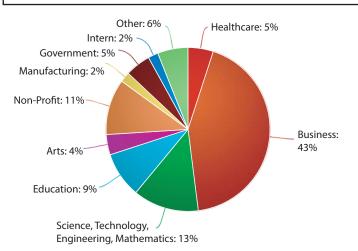
The majority of respondents who were admitted to graduate school were graduates of academic programs including education, social sciences, and humanities/fine arts.



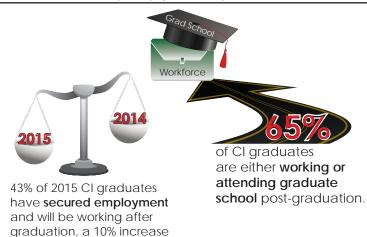
EMPLOYMENT SOURCES

Personal Referral by
faculty/friend/relative 43%
Prior Employment 25%
Online Job Boards 16%
Dolphin CareerLink 9%
CI Career & Internship Fair 4%
Networking Event 4%
Academic Department 3%
Student Organization Activity 2%

EMPLOYMENT INDUSTRIES



INTERNSHIPS & EMPLOYMENT



Students who utilized career services were **twice as likely** to have completed an **internship** while at CI.

from 2014.