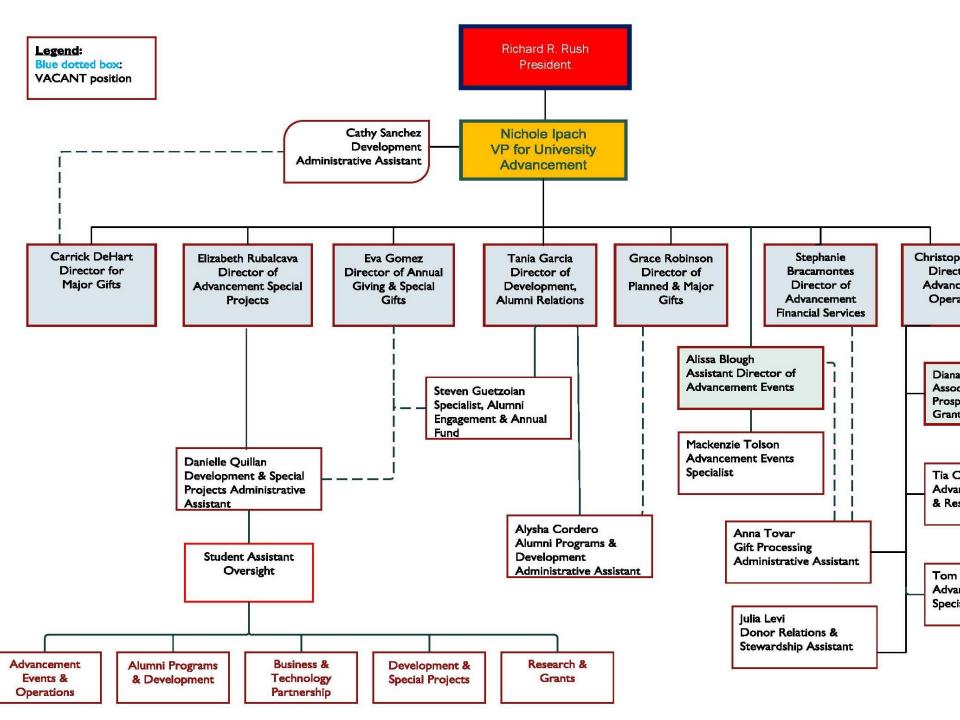
University Advancement Budget Presentation November 20, 2015







Staffing Breakdown...

- 19 STAFF
- I VICE PRESIDENT
- 5 FUNDRAISERS
- 5 ADVANCEMENT SERVICES PROFESSIONALS
- I BUDGET SUPPORT STAFF
- 4 ADMINISTRATIVE ASSISTANTS
- I EVENT ASSISTANT
- I ALUMNI ENGAGEMENT STAFF
- 5 STUDENT ASSISTANTS



UA Strategic Plan

MISSION STATEMENT

University Advancement secures philanthropic support, engages alumni, and fosters public/private partnerships to serve students, advance the University's mission and encourage its strategic priorities.



UA Strategic Plan

VISION

We are a champion for the University's Vision as a source for achieving student success and educational excellence through innovative practices, being a trusted steward of resources, inspiring philanthropy, and building strong community relationships.



UA Strategic Plan

<u>GOALS</u>

- 1. Develop a culture of philanthropy to increase overall giving annually.
- 2. Foster engagement with a diverse cross section of stakeholders.
- 3. Create and steward strong partnerships.
- 4. Create a sustainable infrastructure that supports the Division's needs, leverages opportunities, ensures excellent stewardship and maximizes efficiencies.



UA Budget 15/16 Permanent State Side Funding

New Funds 15/16 - UA was awarded \$63,000 in permanent funding to support an existing position.

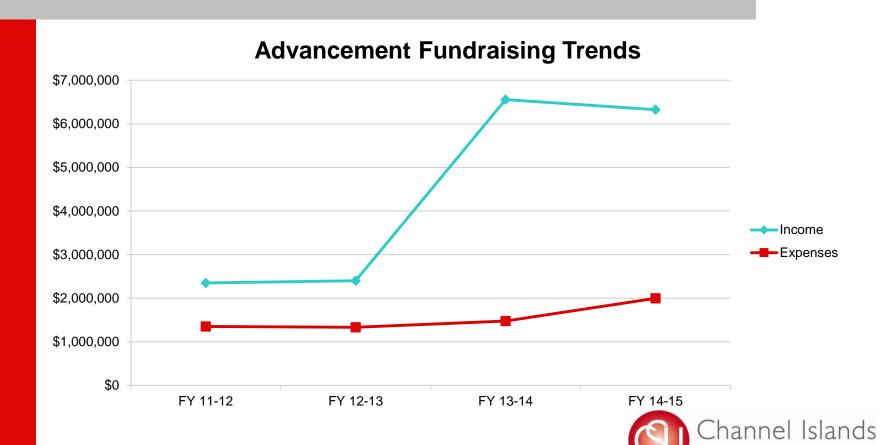
Staffing - \$1,620,457 (salaries & benefits)

Supplies / Operations - \$153,632

Total Permanent Stateside Allocation - \$1,774,089



Revenue Compared to State Side Allocation



CALIFORNIA STATE UNIVERSITY

Revenue Compared to State Side Allocation

	11-12	12-13	13-14	14-15
Unrestricted	349,448	707,415	1,413,846	1,460,170
Unrestricted Planned Giving			3,650,000	874,000
Academic Affairs	1,262,910	390,504	606,638	948,535
Academic Affairs Planned Giving			220,000	150,000
Student Scholarships	214,634	35,252	156,746	202,377
Student Scholarships Planned Giving				2,285,000
Capital Projects	255,000	(18,246)	4,999	20,500
Endowments	21,317	811,957	1,565	(30,625)
Other Restricted	204,700	451,938	502,916	296,934
Research	40,240	22,520	100	116,840
Total Revenue	2,348,249	2,401,340	6,556,810	6,323,731
Expenses				
Salaries	1,204,151	1,180,095.00	1,271,782.00	1,863,316.00
Supplies	146,580	151,534.00	204,696.00	134,115.00
Total Expenses	1,350,731	1,331,629	1,476,478	1,997,431

Revenue Compared to Stateside Investment Highlights

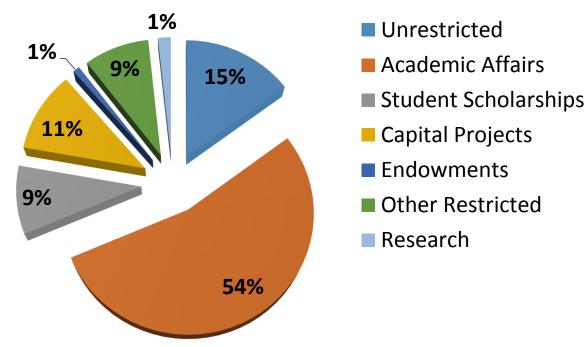
 In 13/14 Advancement's Budget Increased 11% (we hired more support staff) and revenue grew by \$173%!

 That is a \$28.68 return for every dollar invested!



Revenue Allocations FY 11/12 through FY 13/14

Support Trends for Selected Programs





Questions?

